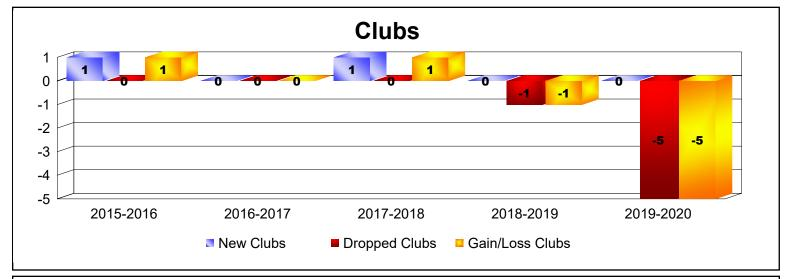
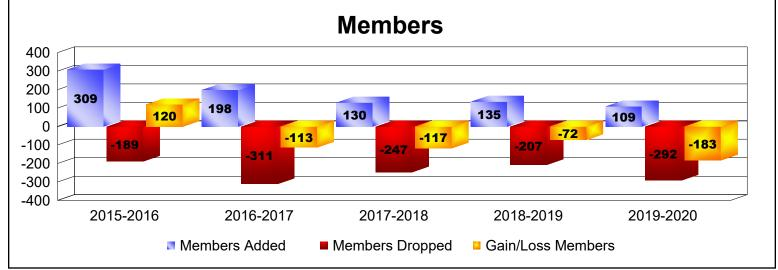
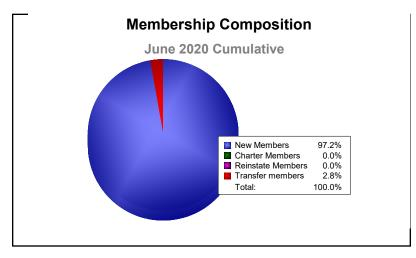
District 333 D

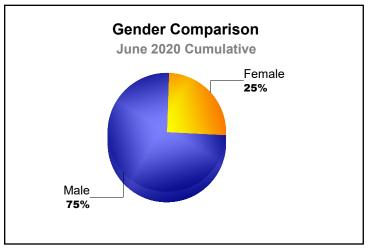
As of June 2020 Cumulative

Year	New Clubs	Dropped Clubs	Gain/ Loss Clubs	New Members	Charter Members	Reinstate Members	Transfer Members	Total Member Added	Total Members Dropped	Gain/ Loss Members
2015-2016	1	0	1	274	28	5	2	309	-189	120
2016-2017	0	0	0	197	0	1	0	198	-311	-113
2017-2018	1	0	1	105	20	4	1	130	-247	-117
2018-2019	0	-1	-1	134	0	0	1	135	-207	-72
2019-2020	0	-5	-5	106	0	0	3	109	-292	-183
Average	0	-1	-1	163	10	2	1	176	-249	-73









MBR0065 Page 1 of 1 7/7/2020 3:43:18AM